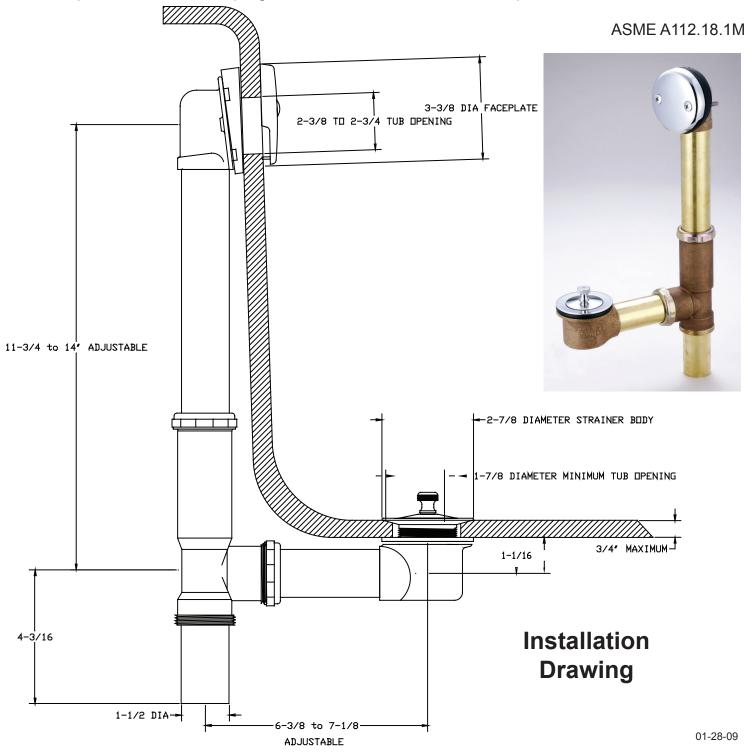
## COMPANY Brecksville, Unio 44141 Phone: (216) 883-0220 Fax: (440) 526-5745 www.CentralBrass.com

## MODEL NO. <u>1645</u> CENTRALIFT BATH DRAIN MULTI TUB DRAIN

The centralift bath drain is designed for 14 to 16 inch multi tub installations. The lift and turn stopper provides a full open drain and a positive leak tight shut off with an O-Ring seal. The tee and shoe elbow are heavy pattern cast brass. The 1-1/2 inch drain tubes are 20 gage (.031) wall brass. The strainer assembly is all brass with a polished chrome plated finish. The O-Ring is rubber. The faceplate is zinc die cast with a chrome plated finish. The coupling nuts are zinc die cast with a brass plated finish.



## Central Brass

Brecksville, Onio 44141 Phone: (216) 883-0220 Fax: (440) 526-5745 www.CentralBrass.com

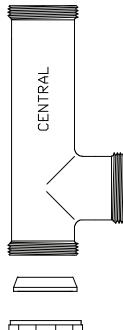
## MODEL NO. <u>1645</u> CENTRALIFT BATH DRAIN MULTI TUB DRAIN



CO - Suffix Clean-Out Ring



PR - Suffix Additional Slip Nut and Slip Washer 3364-R Tee less Tailpiece




P - Suffix Additional Slip Nut and Slip Washer



Г				T

17 - Suffix Tailpiece 17 Gauge



(Available on 1645, 1675 and 1685 series only)

